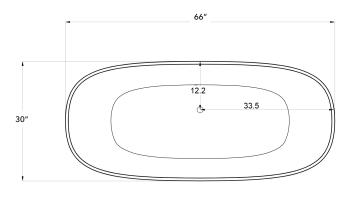
ASSANA

DADO quartz®

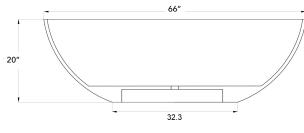
SPECIFICATIONS

Matte Finish item# 10SW100 Gloss Finish item# 10SG100



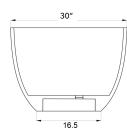


TOP VIEW





FRONT VIEW





SIDE VIEW

Recommended Tub Drain for Internal Overflow Chrome finish [11CC500]

Matte White finish [11CW500]



Suggested Basin ASSANA 15TW100



Dimensions: LWH $66" \times 30" \times 20"$

Waste to floor: 4"

Water Capacity: 66 gallons

Edge / Rim width: 1" Waste diameter: 2"

Weight: 176 lbs

Overflow: Internal Overflow included

Max Water: 14.5" to overflow Material: 100% DADOquartz

Color: White

Finish: Gloss or Matte

Warranty: Lifetime

We pursue a policy of continual development and improvement and as such product specifications may be changed without prior notice. Please refer to our installation and maintenance guides. All measurements subject to +-5% tolerance. www.fcbathrooms.com