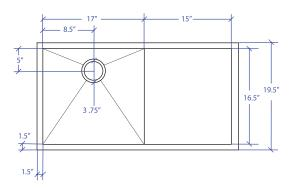
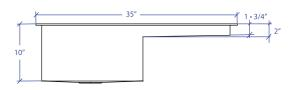
ATELIER MPS-651SB





*Custom ADA compliant sinks are available

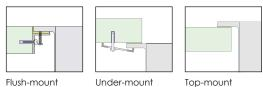




PROJECT INFORMATION				
Project				
Date	/	/	QTY	
Specifier				
Contact				
Note				

- FEATURES 16-gauge type 304 stainless steel TRI-MOUNF[®] installation system
- TECHNICAL INFORMATION External dimension: 35"Lx19.5"Wx10"D Basin dimensions: 17"Lx16.5"Wx10"D Prepboard: 15" Frame width: 1-1/2" Frame thickness: 1/4"
- FINISHES Satin Brushed stainless steel
- INSTALLATION OPTIONS Flush-mount Top-mount Under-mount
- MINIMUM CABINET SIZE (I.D.) Flush-mount 37" 34" Top-mount 38" Under-mount
- INDUSTRY'S ONLY STAINLESS STEEL SINK DESIGNED SPECIFICALLY TO BE **FLUSH-MOUNTED**
- U.S. PATENT NO. 9,988,799
- CANADIAN PATENT NO. 2579506

• TRI-MOUNT INSTALLATION



Flush-mount

Top-mount

ACCESSORIES



Basin Grid



MBG-6505SB



MCB-651BB Cutting Board

MTK-117AL Mounting Kit



MKD-101SB Strainer